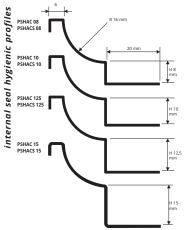
PROSHELL

POLISHED AND SATIN FINISH STAINLESS STEEL AISI 304/1.4301-V2A

PROSHELL is a cove-shaped profile in polished and satin finish stainless steel AISI 304/1.4301-V2A particularly suitable to ensure cleanliness and hygiene in every kind of environment where high resistance to mechanical and chemical stresses are required. Its particular section and the availability in two finishes, four heights and special pieces, such as internal and external corners, end caps and junctions, make PROSHELL a much sought-after profile that allows a workmanlike application even in environments subject to high mechanical stresses.







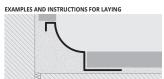
POLISHED STAINLESS STEEL AISI 304/1.4301-V2A with protective film - bar length 2,7 lm - pack. 20 Pcs - 54 lm

Article	H mm	
PSHAC 08	8	
PSHAC 10	10	
PSHAC 125	12,5	
PSHAC 15	15	

SATINED STAINLESS STEEL AISI 304/1.4301-V2A with protective film - bar length 2,7 lm - pack. 20 Pcs- 54 lm

Article	H mm	
PSHACS 08	8	
PSHACS 10	10	
PSHACS 125	12,5	
PSHACS 15	15	

Suitable for use in contact with foodstuffs.



1. Choose "PROSHELL" according to the tile thickness and desired finish 2. Cut "PROSHELL" to the desired length and apply the adhesive on the support where the profile will be laid. 3. Press the anthoring flarge of "PROSHELL" into the adhesive. 4. Lay the tiles on floor and wall aligning then with the profile leaving a 2 mm joint. Remove immediately all remains of adhesive from the surface of the profile. 5. Fill the joint between the profile immediately all remains of adhesive from the surface of the profile. avoid water stagnation. Remove immediately all the remains of grout from the surface of the profile.

COLOURS



PREWELDED CORNER, CAPS and THREE-WAYS JOINTS

POLISHED AND SATINED STAINLESS STEEL





PREWELDED CORNER - POLISHED STAINLESS STEEL H 08 - 10 - 12,5 - 15 mm - pack. 10 Pcs

Article	Lmm	
RPI 8-10-125 (internal)	100	
RPI 15 (internal)	100	
RPE 8-10-125 (external)	100	
RPE 15 (external)	100	
RPT 8-10-125 (three-ways)	100	
RPT 15 (three-ways)	100	

Specify height of joint: E.g.: RPI 8 for H 8 mm.

PREWELDED CORNER - SATINED STAINLESS STEEL H 08 - 10 - 12,5 - 15 mm - pack. 10 Pcs

Article	Lmm	
RPIS 8-10-125 (internal)	100	
RPIS 15 (internal)	100	
RPES 8-10-125 (external)	100	
RPES 15 (external)	100	
RPTS 8-10-125 (three-ways)	100	
RPTS 15 (three-ways)	100	

Specify height of joint: E.g.: RPIS 8 for H 8 mm.







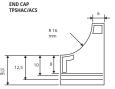


To facilitate and complete the application of PROSHELL (PSH.) (in AISI 304-1.4301 stainless steel), joints and right (R) and left (L) caps are available to close the profile ends and provide a connection with ceramic tiles, brickwork, wooden floors, etc. The caps are made of painted plastic with: nithe bright stainless steel effect and satined stainless steel effect.



CAPS AND JOINTS IN RIGID GREY PLASTIC pack. 10 Pcs Article (5 pairs) TPSHAC cans R-I (poli, stainless steel effect)

IPSHACS caps K-L (satin stainless steel effect)	(5 hairs)	
GISHN 08		
GISHN 10		н
GISHN 125		n
GISHN 15		







JOINT GISHN